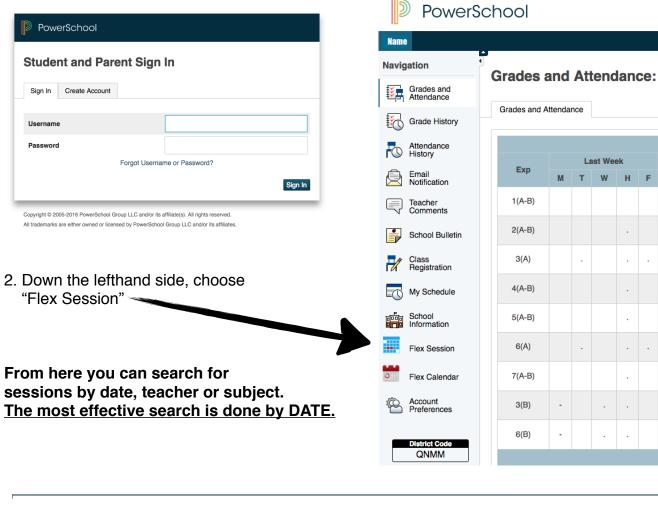
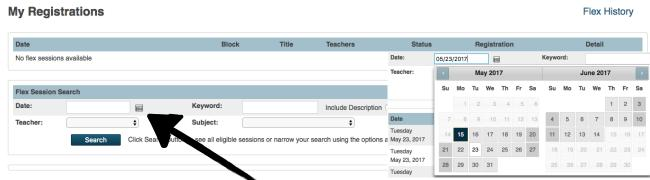
Enrolling your child in an Excel Choice Session

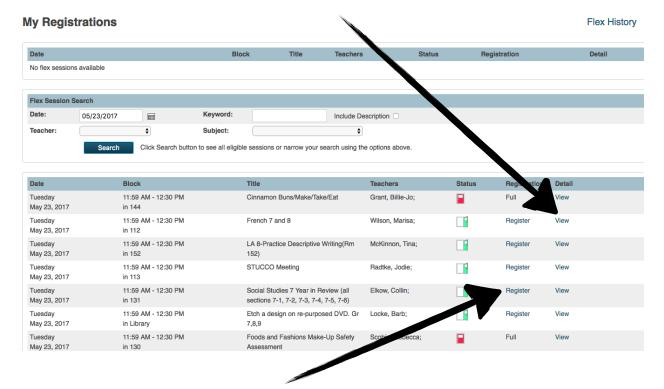
1. Log into the Powerschool Parent Portal





3. Click on the calendar beside the "Date:" open field and then click From there you can select the day you wish to register your child for.

To see a description of the session, click "View" under the "Detail" column.



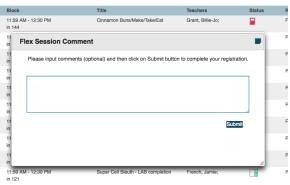
4. To enrol your child, click on "Register"

A window will pop up that allows you to enter a comment, (optional.) You MUST click

Submit to finalize registration to that session.

Once you "submit" a registration, it will appear under "My Registrations."

FLEX SESSIONS OCCUR MOST MONDAYS AND THURSDAYS FROM 11:59-12:31 PM



My Registrations Flex History



